

77 Grove

University of Richmond to Main & Laurel			
University of	Gove &	Posison &	Noin &
D	-G	B	— A
6:20	6:32	6:41	6:56
7:05	7:17	7:26	7:41
7:50	8:02	8:11	8:26
8:35	8:47	8:56	9:11
9:20	9:32	9:41	9:56
10:05	<u>10:17</u>	10:26	10:41
10:50	11:02	11:11	11:26
11:35	11:47	11:56	12:11
<u>12:20</u>	<u>12:32</u>	<u>12:41</u>	12:56
1:05	1:17	1:26	
1:50	2:02	2:11	2:26
2:35	2:47	2:56	3:11
3:20	3:32	3:41	3:56
4:05	4:17	4:26	4:41
4:50	5:02	5:11	5:26
5:35	5:47	5:56	6:11
6:20	6:32	6:41	6:56

WEEKDAY EASTBOUND

AM PM

HOW TO READ ROUTE SCHEDULES

(1) Find the schedule for the day and direction you wish to travel.

- (2) Timepoints in the schedule match locations on the map. Find timepoints near the start and end of your trip; your nearest bus stop may be between timepoints.
- (3) Read down the columns to see when trips serve each timepoint.
- (4) **BOLD** numerals indicate **PM** times.

Times shown are approximate. Traffic and weather may cause actual times to vary. Please allow ample time to complete your trip.

	Main & Laurel to University of Richmond			
Maine	b ()a)	Cobison &	Maria &	University Richmond of
A		B	C	
5:	40	5:48	5:54	6:07
6:	25	6:34	6:41	6:55
7:	10	7:19	7:26	7:40
7:	55	8:04	8:11	8:25
8:	40	8:49	8:56	9:10
9:	25	9:34	9:41	9:55
10:	10	10:19	10:26	10:40
10:	55	11:04	11:11	11:25
11:	40	11:49	11:56	12:10
12:	25	12:34	12:41	12:55
1:	10	1:19	1:26	1:40
1:	:55	2:04	2:11	2:25
2:	40	2:49	2:56	3:10
3:	25	3:34	3:41	3:55
4:	10	4:19	4:26	4:40

5:25

6:10

AM PM

4:55

5:40

FARE INFORMATION

No fare payment required to ride until further notice. For more information, visit **ridegrtc.com**

5:04

5:49

5:11

5:56

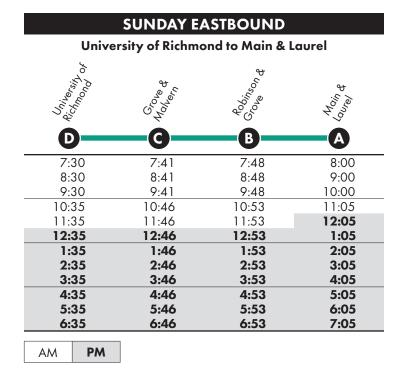
Information is subject to change.

WEEKDAY WESTBOUND

SATURDAY EASTBOUND

University of Richmond to Main & Laurel

University Richmond of	Move &	Pobilison &	Moin &
D	O	—B —	—
7:30	7:41	7:48	8:00
8:30	8:41	8:48	9:00
9:30	9:41	9:48	10:00
10:35	10:46	10:53	11:05
11:35	11:46	11:53	12:05
12:35	12:46	12:53	1:05
1:35	1:46	1:53	2:05
2:35	2:46	2:53	3:05
3:35	3:46	3:53	4:05
4:35	4:46	4:53	5:05
5:35	5:46	5:53	6:05
6:35	6:46	6:53	7:05



CONNECTING WITH BICYCLES

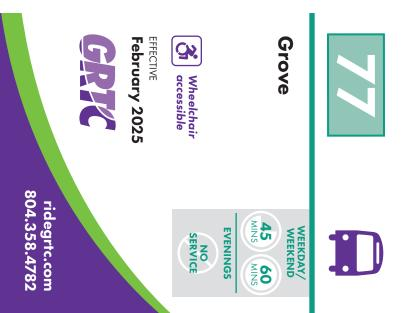
ৰ্শ্ত

All GRTC buses have bicycle racks on the front bumper of the bus. Local buses can accommodate 2 bicycles up to 61" long. Bicycle racks on Pulse buses are larger and can accommodate 3 bicycles up to 80" long.

- Wait for the bus to come to a complete stop before installing your bicycle.
- There are directional arrows on the bicycle rack itself showing where to place the front and back tire.
- If the rack is in the upright position, squeeze the lever in the center to release and unfold it.
- Lift the security bar over the front tire of your bicycle to hold it in place.
- When exiting, inform your bus operator that you need to remove your bicycle from the front of the bus.
- If no other bicycles are being stored, remember to fold the rack back into the upright position making sure it locks into place.

Please Note

RVA Bike Share bicycles are not permitted on GRTC.



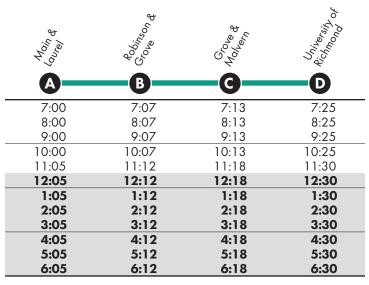
SATURDAY WESTBOUND

Main & Laurel to University of Richmond

Main & Lavie, &	Posinson d	Cobe & Maler	University Richmond
A	B	G	— D
7:00	7:07	7:13	7:25
8:00	8:07	8:13	8:25
9:00	9:07	9:13	9:25
10:00	10:07	10:13	10:25
11:05	11:12	11:18	11:30
12:05	12:12	12:18	12:30
1:05	1:12	1:18	1:30
2:05	2:12	2:18	2:30
3:05	3:12	3:18	3:30
4:05	4:12	4:18	4:30
5:05	5:12	5:18	5:30
6:05	6:12	6:18	6:30

SUNDAY WESTBOUND

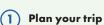
Main & Laurel to University of Richmond



AM PM



Riding the Pulse



There are 26 station platforms with connections to local and express routes. Transfers are available where routes meet the Pulse line on Broad and Main Streets between Willow Lawn and Rocketts Landing. Visit **ridegrtc.com** for detailed route information using Trip Planner. Connecting bus information is posted at each Pulse station. Call customer service at **(804) 358.4782** for help planning your route or use supported apps such as Transit App, Google Transit™, or Apple Maps.

2 Wait for the bus

Real-time arrival information is available at the center of the platform. When the bus arrives, step back to allow passengers to exit before boarding. Pulse buses feature level boarding at the front door for wheelchair and mobility device users.

(3) Enjoy your ride

Pulse buses stop at all platforms, so there is no need to signal the operator. Station names are announced on board as you approach each stop. When exiting median stations, cross the street only at designated crosswalks.

CHEDULE	New Year's Day Labor Day Martin Luther King Jr. Day Indigenous Peoples' Day Presidents' Day Veterans Day Memorial Day Thanksgiving Day Juneteenth Christmas Day Independence Day Actual holiday schedule will occur pending state and local government notification.
HOLIDAT SEKVICE SCHEDULE	New Year's Day Martin Luther King Jr. Day Presidents' Day Memorial Day Juneteenth Independence Day Actual holiday schedule will. government notification.

GRTC CONTACT INFORMATION
Customer Service Center
Lost & Found
RideFinders
CARE Specialized Transportation (804) 782.2273
GRTC Headquarters 301 E. Belt Boulevard, Richmond, VA 23224
RideFinders , A Division of GRTC The Ironfronts Building, 1013 E. Main Street Richmond, VA 23219

PIEASERECYCLE